



# V3

ACCESSIBLE PERFORMANCE
IS TRUE PERFORMANCE

OUR UNDERSTANDING OF TRUE RACE PERFORMANCE IS NOT ONLY RAW POWER AND SPEED - IT IS THE COMBINATION OF EVERY ASPECT OF A KITES CHARACTERISTICS, AND MOST IMPORTANTLY HOW EASY IT IS TO ACCESS ITS FULL POTENTIAL.

The R1 V3 design is derived from the incredibly successful R1 V2. The race winning performance of the R1 V2 is very easy to tap into, which made it the benchmark kite in the racing scene.

We have refined the design for the V3, taking it to the next level without compromising accessibility to the R1s supercharged performance. A re-designed internal structure increases strength and support without additional weight. Re-calculated bridle line diameters reduce overall line drag by 14%.

By utilising the ultra high performance V2 design and combining these performance enhancements we have found an overall increase in performance giving the hard-core racer:

- Better angles up and down wind
- Higher top end and lower bottom end range
- Responsive handling
- Increased stability in light wind conditions
- Quicker inflation

All sizes of R1 V3 are IKA registered.





#### COLOURS

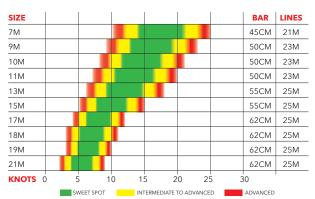




#### WIND RANGE & BAR SIZE WATER

SIZE								BAR	LINES
7M							-	45CM	21M
9M						Ш		50CM	23M
10M								50CM	23M
11M								50CM	23M
13M								55CM	25M
15M								55CM	25M
17M								62CM	25M
18M								62CM	25M
19M								62CM	25M
21M								62CM	25M
KNOTS 0	5	10	15	5 2	20	25	3	80	

#### WIND RANGE & BAR SIZE LAND



Wind range is indicative only based on an average rider weight of 80kg. Actual range will vary based on rider skill level and type of board used.

#### RANGE OF USE

	0		5			10
BEGINNER	•					
INTERMEDIATE	• • •					
ADVANCED	• • •	• •	• •	• •	•	•
FREERIDE	• • •	• •	• •			
RACE	• • •	0 0	0 0	• •	•	•



#### **IMPORTANT NOTES:**

- The R1 V3 is for advanced riders only who have previous foil kite experience.
   It is not difficult to fly but there are techniques required to fly a high aspect ratio foil kite.
- The R1 V3 materials have been used extensively on our Ultra Light Kites and Paragliders for the past six years. The kite must be carefully looked after, it needs an experienced rider who knows how to keep the kite up in the air and how to handle it gently on the ground.
- The kite is water re-launchable, but we recommend that you keep it flying
  and out of the water if possible! A drainage system on the wing tip allows
  any water that may have entered the kite to drain out. Do not use the kite in
  waves.
- Always use a Brake Handle when flying a foil kite. This is the handle/line spanned between the back leader lines on the control system. This easy to grab handle makes inflation, self-landing and reverse launch easier.
- This kite features a simple yet effective front line flag out release. After releasing the flag out you should check the speed system, bridle lines and your flying lines for twists before restart.
- The Speed System and Bridle lines will require maintenance just like any high performance equipment in racing sports they must be checked after every 60 hours flying time, and maintained in the correct trim or the kite will not perform as designed. Bridle Lines that are worn or not to factory specification (+ or 15mm) must be replaced. Speed System lines that are worn must be replaced. If the Speed System lines are not worn, but are not to factory specifications (+ or 15mm) you must adjust back to factory spec. Watch the How To video before adjusting or replacing Speed System lines. How To videos and a Bridle Check PDF with all measurements can be found at www.ozonekites.com

#### TWO STORAGE BAG OPTIONS

Choose the Backpack for a quick and easy pack down. Choose the Closed Cell Compressor bag for a secure packing process to maintain the plastic batten profile shape. The Compressor bag is also lighter with internal compression straps keeping packing size and weight to a minimum. Watch the video on our website for more information explaining the differences and how to use each bag.











# INCREASED STRENGTH

A RE-DESIGNED INTERNAL STRUCTURE INCREASES STRENGTH AND SUPPORT WITHOUT ADDITIONAL WEIGHT. RE-CALCULATED BRIDLE LINE DIAMETERS REDUCE OVERALL LINE DRAG BY 14%.







# HIGH PERFORMANCE ULTRA LIGHT MATERIALS

THE R1 V3 MATERIALS HAVE BEEN USED EXTENSIVELY ON OUR ULTRA LIGHT KITES AND PARAGLIDERS FOR THE PAST SIX YEARS. USING ULTRA LIGHT MATERIALS TRANSLATES TO TRUE PERFORMANCE INCREASES - THE KITE INFLATES QUICKER, FLIES FASTER AND IS MORE REACTIVE EVEN IN THE LIGHTEST BREEZE.

### REFINED DESIGN

WE HAVE REFINED THE DESIGN FOR THE V3, TAKING IT TO THE NEXT LEVEL WITHOUT COMPROMISING ACCESSIBILITY TO THE R1S SUPERCHARGED PERFORMANCE.



# PRO-TUNE SPEED SYSTEM

THE PRO-TUNE SPEED SYSTEM OFFERS MINUTE ADJUSTMENT TO KEEP THE KITE PERFORMING AT ITS BEST IN THE CORRECT TRIM. DURABLE LINE MATERIALS REDUCE WEAR AND TEAR ON THE PULLEY LINES, WITH INCREASED RESISTANCE TO STRETCH OR SHRINKAGE FOR A LONGER LIFE SPAN. THE SPEED SYSTEM IS A DOUBLE-PULLEY LAYOUT USING HIGH SPEC LOW FRICTION RONSTAN ORBIT PULLEYS. NOTE: YOU MUST WATCH THE HOW TO VIDEO BEFORE ADJUSTING YOUR SPEED SYSTEM SETTINGS.



# R1 V3 FEATURES



#### **EXCEPTIONAL OZONE FACTORY CONSTRUCTION**

World-class construction in our own factory, using the highest quality materials and hand checked Quality Control at every step. The Ozone factory also manufactures our Paragliding and Speed Wing range; the same Quality Control processes are used across all products.



#### **DESIGNED WITH OZ-CAD**

The FUTURE is NOW - All Ozone kites are designed and developed using our own highly advanced custom built CAD software. Our designers are able to work with parameters specifically formulated to calculate unique aspects required in technical Inflatable and Foil kites. Part of our design team is dedicated to the upgrade of the CAD code and addition of new modules and features to the program as the development of our kites continues.



#### HIGH PERFORMANCE ULTRA LIGHT MATERIALS

The R1 V3 materials have been used extensively on our Ultra Light Kites and Paragliders for the past six years. Using Ultra Light materials translates to true performance increases - the kite inflates quicker, flies faster and is more reactive even in the lightest breeze.



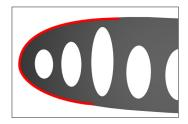
#### HIGH CELL COUNT

A high number of cells controls ballooning between the ribs, holding the wing shape and designed surfaces smoother and more accurately. This reduces turbulent airflow, providing more efficiency, speed and de-power for increased overall performance.




#### OPTIMIZED LEADING EDGE AIR INTAKES

Precisely positioned intake valves along the Leading Edge lead to a stability increase at all angles of attack. The inflation is easy and safe as the kite rapidly inflates.



#### L.E PROFILE REINFORCEMENTS

The Leading Edge is reinforced with flexible lightweight plastic battens to maintain the shape of the profile during angle of attack changes and turbulent airflow. This drastically improves overall performance as the foil remains true to the designed shape.



#### INTERNAL DIAGONALS AND STRAPS

Internal span-wise straps work in unison with optimized diagonal ribs, distributing load from the bridles evenly and effectively. This increases the internal structural balance that helps control the high aspect ratio, while allowing the top and bottom surfaces to maintain the designed profile without being distorted from indirect tension or loads.



#### PRO-TUNE SPEED SYSTEM

The Pro-Tune Speed System offers minute adjustment to keep the kite performing at its best in the correct trim. Durable line materials reduce wear and tear on the pulley lines, with increased resistance to stretch or shrinkage for a longer life span. The Speed System is a Double-Pulley layout using high spec low friction Ronstan Orbit pulleys. NOTE: You must watch the How To video before adjusting your Speed System settings.



#### HIGH PERFORMANCE BRIDLE LINES

High performance Kevlar bridle lines are a key component to the R1's outstanding performance. Kevlar has unbeaten stretch and shrinkage characteristics keeping your kite at the highest performance trim.



#### WATER DRAINAGE CHANNELS

An internal channel is shaped into the end of each cell along the trailing edge. This allows loose sand or water to run between the cells and out of the tips during flight. The Velcro sealed cells at the tips can be opened for cleaning the kite. Always clean your kite by emptying any water, sand or dirt as this will prolong the life of the kite and help it fly as designed.



# R1 V3 FEATURES

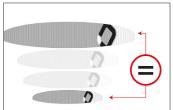
# FOIL RACE V4 CONTROL SYSTEM



#### WATERPROOF DEFLATION ZIPPER

Intelligently positioned for easy deflation and pack down.

THE ULTIMATE KITE RACING CONTROL SYSTEM FEATURING OUR LATEST INNOVATION - THE CLICK-IN LOOP.



#### **TUNED BRIDLE GEOMETRY**

We work extensively during our R&D process to develop the size range to feel in tune with each other. Every kite has a unique bridle layout, individually tested and fine-tuned to maximize the feeling and performance.

#### TWO RELEASE MODES

THREE LOOP SIZE OPTIONS

**INNOVATIVE CLICK-IN LOOP** 

SPINNING HEAD WITH ANTI-TWIST FLAG OUT LINE

**DOUBLE PULLEY TRIM SYSTEM** 

**FOIL BRAKE HANDLE** 

SOFT BAR ENDS WITH LEADER LINE ADJUSTMENT

STAINLESS STEEL LEADER LINE PIN

LIGHT WEIGHT ALUMINIUM CENTRE PIECE

**ERGONOMIC EVA GRIP** 

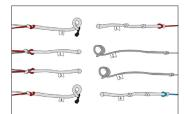
**PU COVERED DE-POWER LINE** 

STAINLESS STEEL TRIMMER BRACKET

**CLAMCLEAT TRIMMER** 

**RE-LAUNCH BALLS** 

300KG/200KG FLYING LINES



#### **FOOL PROOF LINE CONNECTORS**

Fool proof numbered line connectors prevent incorrect rigging of the flying lines to the kite.



#### TWO STORAGE BAG OPTIONS

Two storage bag options - the Backpack and Closed Cell Compressor bag. Choose the Backpack for a quick and easy pack down. Choose the Closed Cell Compressor bag for a secure packing process to maintain the plastic batten profile shape. The Compressor bag is also lighter with internal compression straps keeping packing size and weight to a minimum. Watch the video on our website for more information explaining the differences and how to use each bag.

